



Color A3 multifunctional







MBM Technology Solutions 248.597.1095 www.MBMsolutions.com

CUSTOMER BENEFITS



Intuitive operability

Operate the bizhub like a smartphone or tablet with fully customised user interface



Mobile connectivity

Print anytime from anywhere with Konica Minolta's innovative mobile technologies



Security

Secure network integration, data encryption, and advanced user authentication



Application ecosystem

Enhanced efficiency thanks to Konica Minolta's extensive applications portfolio



Productivity


Reliability, high-speed scanning and printing, combined with powerful finishing functions



Sustainability

Numerous eco features reduce energy consumption and costs


OPTIONS



ThinPrint® client LK-111 Antivirus LK-116


IP fax (T.38 fax) LK-117

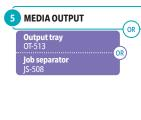






above it





Inner finisher FS-533 Attachment kit Punch kit for FS-533 PK-519 **Staple finisher** FS-539 Relay unit Punch kit for FS-539/SD

Staple finisher FS-540 Relay unit RU-513 Booklet finisher FS-540SD Punch kit for FS-540/SD PK-526 Post inserter for FS-540/SD PI-507

Job separator for FS-540/SD OR JS-602

Z-fold unit for FS-540/SD ZU-609

FINISHING FUNCTIONALITIES









Three-hole



Duplex























Corner stapling

Two-point stapling

Two-hole punching

punching

Combined mixplex/

Half-fold

Sheet insertion

Tri-fold

Booklet

Offset sorting

Z-fold

Banner printing

Corner stapling

DESCRIPTION

ENHANCED FEATURES	
LK-102v3 PDF enhancements	PDF/A(1b), PDF encryption, digital signature
LK-105v4 OCR text recognition	Searchable PDF and PPTX
LK-106 Barcode fonts	Supports native barcode printing
LK-107 Unicode fonts	Supports native Unicode printing
LK-108 OCR A and B fonts	Supports native OCR A and B font printing
LK-110v2 Document	Generates various file formats including
file conversion	DOCX, XLSX and PDF/A
LK-111 ThinPrint client	Print data compression for reduced network impact
LK-116 Antivirus	Bitdefender® antivirus provides real time scanning of all incoming and outgoing data
LK-117 IP fax (T.38 fax)	Fax over IP networks (T.38), requires fax kit
CONNECTIVITY	
FK-514 Fax board	Super G3 fax, digital fax functionality
UK-221 Wireless LAN	Wireless LAN and wireless LAN Access Point Mode
EK-608 USB I/F kit	USB keyboard connection
EK-609 USB I/F kit	USB keyboard connection, Bluetooth
IC-420 Fiery controller	Professional color print controller
VI-516 Interface kit for IC-420	Fiery controller interface card
UK-115 Mount kit	Fiery controller mount kit
AU-102 Biometric authentication	Finger vein scanner
AU-205H ID card reader	Supports various ID card technologies
MK-735 Mount kit	Installation kit for ID card reader
OTHERS	
WT-506 Working table	Authentication device placement
KP-102 10-Key pad	For numeric entry instead of touchscreen
SC-509 Security kit	Copy guard function
EM-908 SSD	1 TB SSD to increase storage space
KH-102 Keyboard holder	To place USB keyboard
External keyboard	Keyboard for alpha numeric data entry

MEDIA INPUT	
PC-116 1x Universal tray	500 sheets / 5.5" x 8.5" – 11" x 17" / 52–256 g/m²
PC-216 2x Universal tray	$2x500\text{sheets}/5.5$ " x 8.5 " – 11 " x 17 " $/52$ – 256g/m^2
PC-416 Large capacity tray	2,500 sheets / 8.5" x 11" / 52–256 g/m ²
PC-417 Large capacity tray	1,500 + 1,000 sheets / 5.5" x 8.5" or 8.5" x 11" / 52–256 g/m²
LU-302 Large capacity tray	3,000 sheets / 8.5" x 11" / 52–256 g/m ²
LU-207 Large capacity tray	2,500 sheets / 8.5" x 11" - 12" x 18" / 52-256 g/m ²
MK-730 Banner tray	Multipage banner feeding
DK-516 Copier desk	Provides storage space for print media and

other materials

MEDIA OUTPUT

MEDIA OUTPUT	
OT-513 Output tray	Output tray used instead of finisher
JS-508 Job separator	Separation of fax output; etc.
FS-533 Inner finisher	50-sheet stapling, 500 sheets max. output
MK-607 Attachment kit	For FS-533 installation
PK-519 Punch kit for FS-533	2/4 hole punching, auto switching
FS-539 Staple finisher	50-sheet stapling / 3,200 sheets max. output
FS-539SD Booklet finisher	50-sheet stapling / 20-sheet booklet finisher / 2,200 sheets max. output
PK-524 Punch kit for FS-539/SD	2/3 hole punching, auto switching
FS-540 Staple finisher	100-sheet stapling / 3,200 sheets max. output
FS-540SD Booklet finisher	100-sheet stapling / 20-sheet booklet finisher / 2,700 sheets max. output
PK-526 Punch kit for FS-540/SD	2/3 hole punching, auto switching
RU-513 Relay unit	For FS-539/SD or FS-540/SD installation
JS-602 Job separator for FS-540/SD	Separation of fax output, etc.
PI-507 Post inserter for FS-540/SD	Cover insertion, post finishing
ZU-609 Z-fold unit for FS-540/SD	Z-fold for 11" x 17" prints

TECHNICAL SPECIFICATIONS

SYSTEM SPECIFICATIONS

System speed 8.5" x11" Up to 45/45 ppm (mono/color) System speed 11" x 17" Up to 22/22 ppm (mono/color) Auto duplex speed 8.5" x 11" Up to 45/45 ppm (mono/color) 1st page out time 8.5" x 11" Up to 45/45 ppm (mono/color) Warm-up time Approx. 15/17 sec. (mono/color)¹ Imaging technology Laser Toner technology Simitri® HD polymerized toner Panel size/resolution 10.1" / 1,024 x 600 System memory 8 GB (standard/max.) System hard drive 256 GB SSD (standard) / 1 TB SSD (optional) Interface 10/100/1,000-Base-T Ethernet, USB 2.0, Wi-Fi 802.11 b/g/n/ac (optional) Network protocols TCP/IP (IPv4 / IPv6) / SMB / LPD / IPP / SNMP / HTTP(S) / Bonjour Automatic document feeder Up to 300 originals / 5.5" x 8.5" – 11" x 17" / 35-210 g/m² / Dualscan ADF ADF double feed detection Standard Printable paper size 3.5" x 5.5" – 12" x 18" / customized paper sizes / banner paper max. 47.2" x 11.7" Paper input capacity 1,150 sheets / 6,650 sheets (standard/max.) Paper tray input (standard) 1 x 500 / 3.5" x 5.8" – 11" x 17" / 52-256 g/m² 1 x 500 / 5.5" x 8.5" – 11" x 17" / 52-256 g/m²	
Auto duplex speed 8.5" x 11" 1	
1st page out time 8.5" x 11" 3.8/5.0 sec. (mono/color) Warm-up time Approx. 15/17 sec. (mono/color)¹ Imaging technology Laser Toner technology Simitri® HD polymerized toner Panel size/resolution 10.1" / 1,024 x 600 System memory 8 GB (standard/max.) System hard drive 256 GB SSD (standard) / 1 TB SSD (optional) Interface 10/100/1,000-Base-T Ethernet, USB 2.0, Wi-Fi 802.11 b/g/n/ac (optional) Network protocols TCP/IP (IPv4 / IPv6) / SMB / LPD / IPP / SNMP / HTTP(S) / Bonjour Automatic document feeder Up to 300 originals / 5.5" x 8.5" - 11" x 17" / 35-210 g/m² / Dualscan ADF ADF double feed detection Standard Printable paper size 3.5" x 5.5" - 12" x 18" / customized paper sizes / banner paper max. 47.2" x 11.7" Printable paper weight 52-300 g/m² Paper input capacity 1,150 sheets / 6,650 sheets (standard/max.) Paper tray input (standard) 1 x 500 / 5.5" x 8.5" - 11" x 17" / custom sizes / 52-2: 1 x 500 / 5.5" x 8.5" - 12" x 18" / custom sizes / 52-2: 2 x 500 / 5.5" x 8.5" - 11" x 17" / 52-256 g/m² Paper tray input (optional) 1 x 500 / 5.5" x 8.5" - 11" x 17" / 52-256 g/m²	
Marm-up time	
Imaging technology	
Toner technology Simitri® HD polymerized toner	
Panel size/resolution 10.1" / 1,024 x 600 System memory 8 GB (standard/max.) System hard drive 256 GB SSD (standard) / 1 TB SSD (optional) Interface 10/100/1,000-Base-T Ethernet, USB 2.0, Wi-Fi 802.11 b/g/n/ac (optional) Network protocols TCP/IP (IPv4 / IPv6) / SMB / LPD / IPP / SNMP / HTTP(S) / Bonjour Automatic document feeder Up to 300 originals / 5.5" x 8.5" - 11" x 17" / 35-210 g/m² / Dualscan ADF ADF double feed detection Standard Printable paper size 3.5" x 5.5" - 12" x 18" / customized paper sizes / banner paper max. 47.2" x 11.7" Printable paper weight 52-300 g/m² Paper input capacity 1,150 sheets / 6,650 sheets (standard/max.) Paper tray input (standard) 1 x 500 / 3.5" x 5.8" - 11" x 17" / custom sizes / 52-2! 1 x 500 / 5.5" x 8.5" - 12" x 18" / custom sizes / 52-2! 1 x 500 / 5.5" x 8.5" - 11" x 17" / 52-256 g/m² 2 x 500 / 5.5" x 8.5" - 11" x 17" / 52-256 g/m² 1 x 2,500 / 8.5" x 11" / 52-256 g/m²	
System memory 8 GB (standard/max.) System hard drive 256 GB SSD (standard) / 1 TB SSD (optional) Interface 10/100/1,000-Base-T Ethernet, USB 2.0, Wi-Fi 802.11 b/g/n/ac (optional) Network protocols TCP/IP (IPv4 / IPv6) / SMB / LPD / IPP / SNMP / HTTP(S) / Bonjour Automatic document feeder Up to 300 originals / 5.5" x 8.5" - 11" x 17" / 35-210 g/m² / Dualscan ADF ADF double feed detection Standard Printable paper size 3.5" x 5.5" - 12" x 18" / customized paper sizes / banner paper max. 47.2" x 11.7" Printable paper weight 52-300 g/m² Paper input capacity 1,150 sheets / 6,650 sheets (standard/max.) Paper tray input (standard) 1 x 500 / 3.5" x 5.8" - 11" x 17" / custom sizes / 52-2! 1 x 500 / 5.5" x 8.5" - 12" x 18" / custom sizes / 52-2! 2 x 500 / 5.5" x 8.5" - 11" x 17" / 52-256 g/m² 2 x 500 / 5.5" x 8.5" - 11" x 17" / 52-256 g/m² 1 x 2,500 / 8.5" x 11" / 52-256 g/m²	
System hard drive 256 GB SSD (standard) / 1 TB SSD (optional) Interface 10/100/1,000-Base-T Ethernet, USB 2.0, Wi-Fi 802.11 b/g/n/ac (optional) Network protocols TCP/IP (IPv4 / IPv6) / SMB / LPD / IPP / SNMP / HTTP(S) / Bonjour Automatic document feeder Up to 300 originals / 5.5" x 8.5" - 11" x 17" / 35-210 g/m² / Dualscan ADF ADF double feed detection Standard Printable paper size 3.5" x 5.5" - 12" x 18" / customized paper sizes / banner paper max. 47.2" x 11.7" Printable paper weight 52-300 g/m² Paper input capacity 1,150 sheets / 6,650 sheets (standard/max.) Paper tray input (standard) 1 x 500 / 3.5" x 5.8" - 11" x 17" / custom sizes / 52-2: 1 x 500 / 5.5" x 8.5" - 12" x 18" / custom sizes / 52-2: 1 x 500 / 5.5" x 8.5" - 11" x 17" / 52-256 g/m² 2 x 500 / 5.5" x 8.5" - 11" x 17" / 52-256 g/m² 1 x 2,500 / 8.5" x 11" / 52-256 g/m²	
Interface	
Wi-Fi 802.11 b/g/n/ac (optional) Network protocols	
HTTP(S) / Bonjour	
35-210 g/m² / Dualscan ADF	
Printable paper size 3.5" x 5.5" - 12" x 18" / customized paper sizes / banner paper max. 47.2" x 11.7" Printable paper weight 52-300 g/m² Paper input capacity 1,150 sheets / 6,650 sheets (standard/max.) Paper tray input (standard) 1 x 500 / 3.5" x 5.8" - 11" x 17" / custom sizes / 52-2! 1 x 500 / 5.5" x 8.5" - 12" x 18" / custom sizes / 52-2! 1 x 500 / 5.5" x 8.5" - 12" x 18" / custom sizes / 52-2! 1 x 500 / 5.5" x 8.5" - 11" x 17" / 52-256 g/m² 2 x 500 / 5.5" x 8.5" - 11" x 17" / 52-256 g/m² 1 x 2,500 / 8.5" x 11" / 52-256 g/m²	
banner paper max. 47.2" x 11.7" Printable paper weight 52–300 g/m² Paper input capacity 1,150 sheets / 6,650 sheets (standard/max.) Paper tray input (standard) 1 x 500 / 3.5" x 5.8" – 11" x 17" / custom sizes / 52–2: 1 x 500 / 5.5" x 8.5" – 12" x 18" / custom sizes / 52–2: 1 x 500 / 5.5" x 8.5" – 11" x 17" / 52–256 g/m² 2 x 500 / 5.5" x 8.5" – 11" x 17" / 52–256 g/m² 1 x 2,500 / 8.5" x 11" / 52–256 g/m²	
Paper input capacity 1,150 sheets / 6,650 sheets (standard/max.) Paper tray input (standard) 1 x 500 / 3.5" x 5.8" - 11" x 17" / custom sizes / 52-2: 1 x 500 / 5.5" x 8.5" - 12" x 18" / custom sizes / 52-2: 1 x 500 / 5.5" x 8.5" - 11" x 17" / 52-256 g/m² 2 x 500 / 5.5" x 8.5" - 11" x 17" / 52-256 g/m² 1 x 2,500 / 8.5" x 11" / 52-256 g/m²	
Paper tray input (standard) 1 x 500 /3.5" x 5.8" – 11" x 17" / custom sizes / 52–2: 1 x 500 /5.5" x 8.5" – 12" x 18" / custom sizes / 52–2: Paper tray input (optional) 1 x 500 / 5.5" x 8.5" – 11" x 17" / 52–256 g/m² 2 x 500 / 5.5" x 8.5" – 11" x 17" / 52–256 g/m² 1 x 2,500 / 8.5" x 11" / 52–256 g/m²	
1 x 500 / 5.5" x 8.5" – 12" x 18" / custom sizes / 52–2: Paper tray input (optional) 1 x 500 / 5.5" x 8.5" – 11" x 17" / 52–256 g/m² 2 x 500 / 5.5" x 8.5" – 11" x 17" / 52–256 g/m² 1 x 2,500 / 8.5" x 11" / 52–256 g/m²	
2 x 500 / 5.5" x 8.5" – 11" x 17"/ 52–256 g/m² 1 x 2,500 / 8.5" x 11" /52–256 g/m²	
52–256 g/m²	11" /

Large capacity tray (optional)	1 x 3,000 / 8.5" x 11" / 52-256 g/m ²
	1 x 2,500/ 8.5" x 11" - 12" x 18" / custom sizes /
	52-256 g/m ²
Manual bypass	150 sheets / 3.5" x 5.5" – 12" x 18" / custom sizes /
••	banner / 60-300 g/m ²
Finishing modes (optional)	Offset, Group, Sort, Staple, Staple (offline), Punch,
	Half-fold, Letter-fold, Booklet, Post insertion, Z-fold
Automatic duplexing	4.1" x 5.5" – 12" x 18" / 52–256 g/m²
Output capacity	Up to 250 sheets / up to 3,300 sheets (standard/max.)
Stapling	Max. 100 sheets or 98 sheets + 2 cover sheets
	(up to 300 g/m²)
Stapling output capacity	Max. 200 sets
Letter fold	Max. 3 sheets
Letter fold capacity	Max. 50 sets, unlimited (without tray)
Booklet	Max. 20 sheets or 19 sheets + 1 cover sheet
	(up to 300 g/m^2)
Booklet output capacity	Max. 35 booklets, unlimited (without tray)
Duty cycle (monthly)	Max. ² 200,000 pages
Toner lifetime	Black up to 28,000 pages
	CMY up to 28,000 pages
Imaging unit lifetime	Black up to 240,000/1,000,000 pages (drum/developer)
	CMY up to 165,000/1,000,000 pages (drum/developer)
Power consumption	110-120 V / 60 Hz, Less than 1.6 kW
System dimension (W x D x H)	24.2" x 27.1" x 37.8" (without options)
System weight	Approx. 220 lb (without options)

PRINTER SPECIFICATIONS

1,800 (equivalent) x 600 dpi, 1,200 x 1,200 dpi
PCL 6 (XL3.0), PCL 5c, PostScript 3 (CPSI 3016), XPS
Windows 7 (32/64), Windows 8.1 (32/64), Windows 10 (32/64), Windows Server 2008 (32/64), Windows Server 2008 R2, Windows Server 2012, Windows Server 2012 R2, Windows Server 2016, Windows Server 2019, Macintosh OS X 10.10 or later, Unix, Linux, Citrix
80 PCL Latin, 137 PostScript 3 Emulation Latin
AirPrint (iOS), Mopria (Android), Konica Minolta Print Service (Android), Konica Minolta Mobile Print (iOS/Android) Optional: Google Cloud Print, Wi-Fi Direct

PRINTER SPECIFICATIONS (OPTIONAL)

Print controller	Embedded Fiery IC-420
Controller CPU	AMD GX-424CC @ 2.4 GHz
Memory/HDD	4 GB / 500 GB
Page description language	Adobe PostScript 3 (CPSI 3020), PCL 6, PCL 5c
Operating systems	Windows 7 (32/64), Windows 8.1 (32/64), Windows 10 (32/64), Windows Server 2008 (32/64), Windows Server 2008 R2, Windows Server 2012, Windows Server 2012 R2, Windows Server 2016, Windows Server 2019, Macintosh OS X 10.10 or later, Linux

SCANNER SPECIFICATIONS

SOME THE PROPERTY OF THE PROPE	
Scan speed	Up to 140/140 ipm in simplex (mono/color) Up to 280/280 ipm in duplex (mono/color)
Scan resolution	Up to 600 x 600 dpi
Scan modes	Scan-to-eMail (Scan-to-Me), Scan-to-SMB (Scan-to- Home), Scan-to-FTP, Scan-to-Box, Scan-to-USB, Scan- to-WebDAV, Scan-to-DPWS, Scan-to-URL, TWAIN scan
File formats	JPEG, TIFF, PDF, Compact PDF, Encrypted PDF, XPS, Compact XPS, PPTX Optional: Searchable PDF, PDF/A 1a and 1b, Searchable DOCX/PPTX/XLSX
Scan destinations	2,000 destinations + 100 groups, LDAP support

COPIER SPECIFICATIONS

Copy resolution	600 x 600 dpi
Gradation	256 gradations
Multicopy	1-9,999
Original format	Max. 11" x 17"
Magnification	25-400% in 0.1% steps, Auto zoom

FAX SPECIFICATIONS

Fax standard	Super G3 (optional)
Fax transmission	Analog, i-Fax, Color i-Fax, IP-Fax
Fax resolution	Up to 600 x 600 dpi
Fax compression	MH, MR, MMR, JBIG
Fax modem	Up to 33.6 Kbps
Fax destinations	2,000 single + 100 groups

USER BOX SPECIFICATIONS

Storable documents	Up to 3,000 documents or 10,000 pages
Type of user boxes	Public, Personal (with password or authentication), Group (with authentication)
Type of system boxes	Secure print, Encrypted PDF print, Fax receipt, Fax polling

SYSTEM FEATURES	
Security	ISO 15408 HCD-PP Common Criteria (in evaluation), IP filtering and port blocking, SSL3 and TLS1.0/1.1/1.2 network communication, IPsec support, IEEE 802.1x support, User authentication, Authentication log, Secure print, Kerberos, Hard drive data encryption (AES 256), Confidential fax, Print user data encryption Optional: Antivirus scanning (Bitdefender*), Copy protection (Copy Guard, Password Copy)
Accounting	Up to 1,000 user accounts, Active Directory support (user name + password + e-mail + smb folder), User function access definition, Authentication by mobile device (Android) Optional: Biometric authentication (finger vein scanner), ID card authentication (ID card reader), Authentication by mobile device (iOS)
Software	Net Care Device Manager, Data Administrator, Box Operator, Web Connection, Print Status Notifier, Driver Packaging Utility, Log Management Utility

- ¹ Warm-up time may vary depending on the operating environment and usage.
- ² Maximum monthly copy/print volume supported under standard vendor-supplied service defines the upper end of expected customer volume for the device. Customers should consider multiple machines if average $monthly\ volume\ approaches\ duty\ cycle\ on\ a\ continual\ basis.$
- All specifications refer to 8.5" x 11" paper of 80 g/m² weight.
- The support and availability of the listed specifications and functionalities vary depending on operating systems, applications and network protocols as well as network and system configurations.
- The stated life expectancy of each consumable is based on specific operating conditions such as page coverage for a particular page size (5% coverage of 8.5" x 11"). The actual life of each consumable will vary depending on use and other printing variables including page coverage, page size, media type, continuous or intermittent printing, ambient temperature and humidity.
- Some of the product illustrations contain optional accessories.
- Specifications and accessories are based on the information available at the time of printing and are subject to change without notice.
- Konica Minolta does not warrant that any specifications mentioned will be error-free.

























MBM Technology Solutions 375 Robbins Drive, Troy, MI 48083 248.597.1095

www.MBMsolutions.com

For complete information on Konica Minolta products and solutions, please visit: CountOnKonicaMinolta.com

© 2020 KONICA MINOLTA BUSINESS SOLUTIONS U.S.A., INC. All rights reserved. Reproduction in whole or in part without written permission is prohibited. KONICA MINOLTA, the KONICA MINOLTA logo and bizhub are registered trademarks or trademarks of KONICA MINOLTA, INC. All other product and brand names are trademarks or registered trademarks of their respective companies or organizations. All features and functions described here may not be available on some products. Design & specifications are subject to change without notice.

KONICA MINOLTA BUSINESS SOLUTIONS U.S.A., INC. 100 Williams Drive, Ramsey, New Jersey 07446









